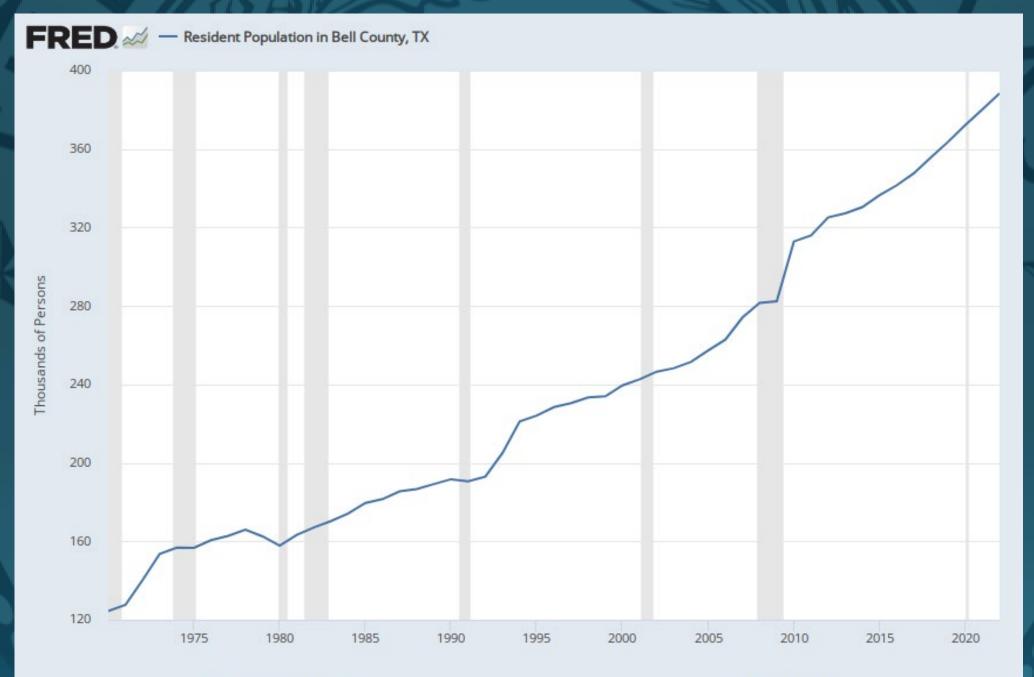
Twenty Second Annual Bell County Water Symposium David Blackburn Bell County Judge November 14, 2023

Growth & Development ... Same Song, 53<sup>rd</sup> Verse



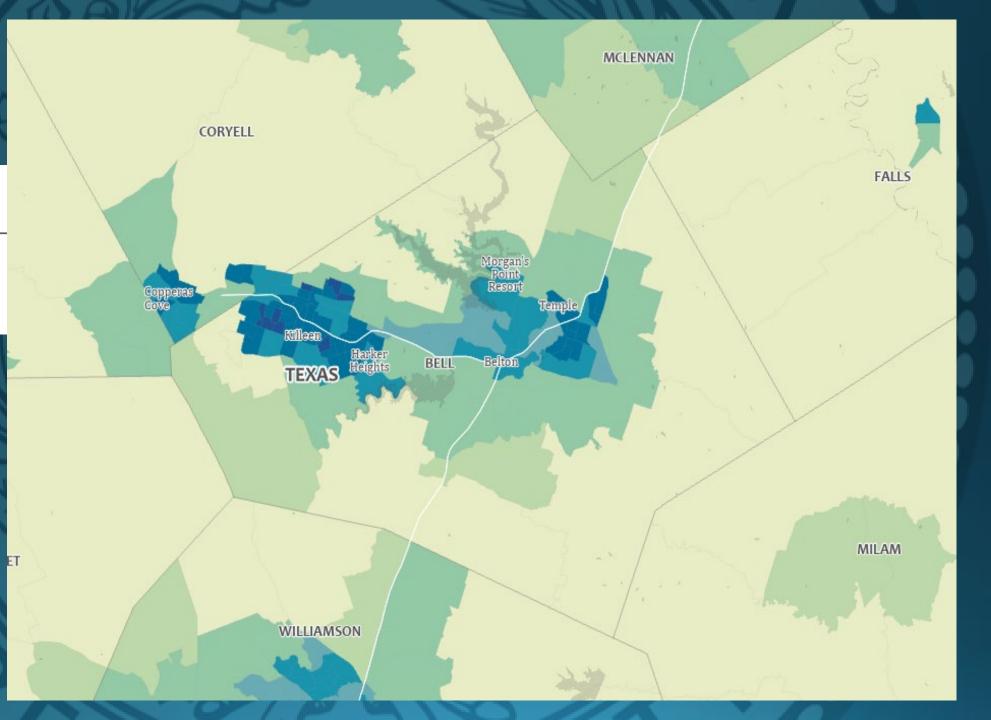
Source: U.S. Census Bureau

myf.red/g/1bjuk

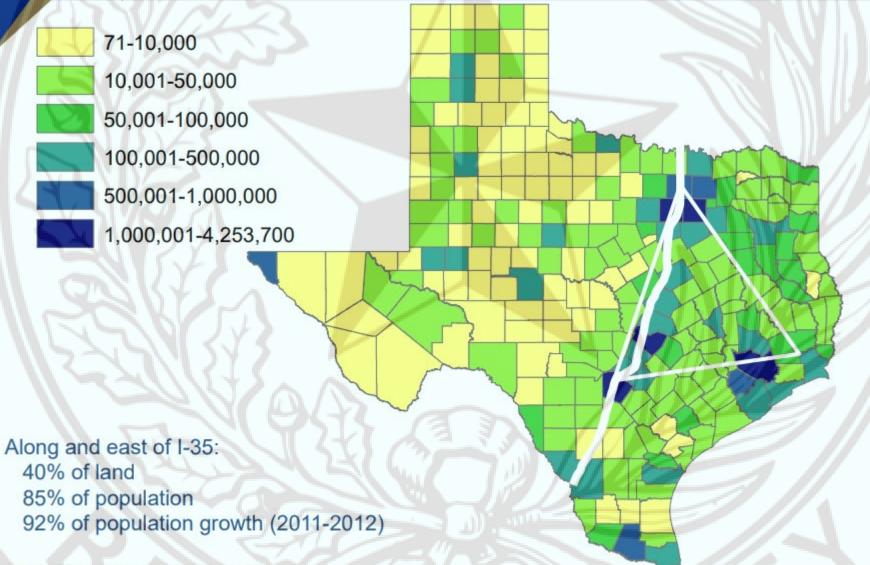
#### Bell County, Texas (48027)

Percent Change: 19.5 2020 Total Population: 370,647 2010 Total Population: 310,235

2023 Estimated Bell County Population = 393,046



### Total Estimated Population by County, 2012



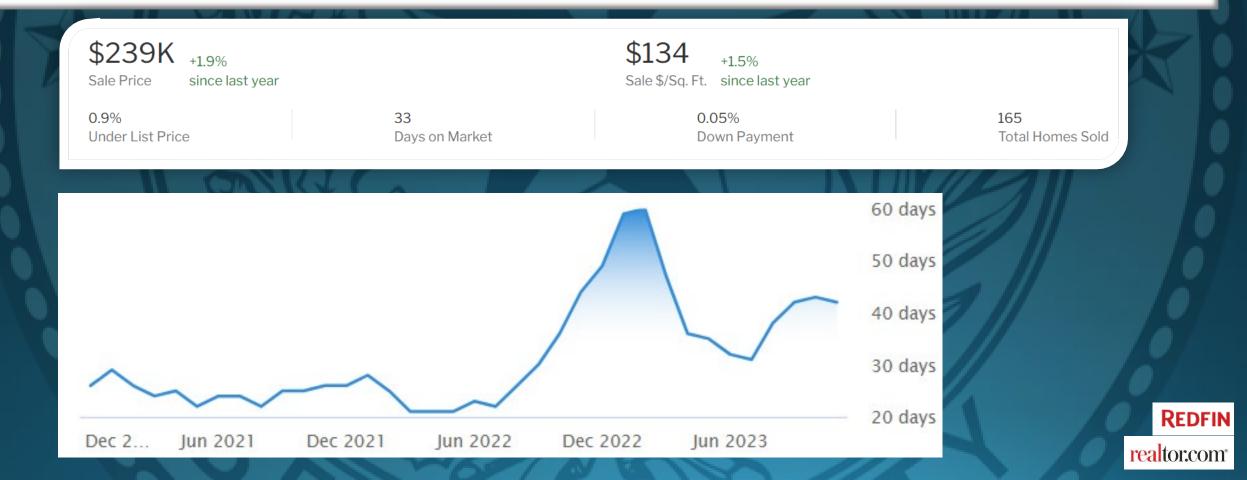
### **Bell County Housing Market Trends**

- In October 2023, Bell County home prices were up 1.6% from to last year, selling for a median price of \$272K.
- On average, homes in Bell County sell after 59 days on the market, compared to 46 days last year.
- There were 392 homes sold in October, down from 555 last year.

Z	\$273K Sale Price since last year \$154 +4.1% Sale \$/Sq. Ft. since last year					
	1.5% Under List Price	69 Days on Market		0.05% Down Payment		392 Total Homes Sold
					80 days	
					60 days	
Ý					40 days	
					20 days	REDFIN
	Dec 2 Jun 2021 D	ec 2021 Jun 2022	Dec 2022 J	un 2023		realtor.com

### **Killeen Housing Market**

- The Killeen housing market is somewhat competitive.
- The median sale price of a home in Killeen was \$239K last month, up 1.9% since last year.
- The median sale price per square foot in Killeen is \$134, up 1.5% since last year.

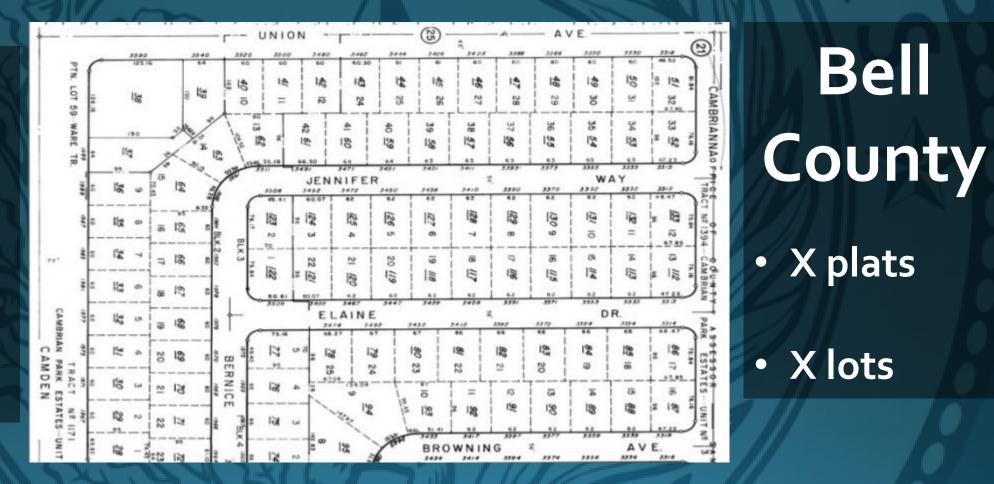


## Plats – 2022

# Killeen

## • 77 plats

## • 3167 lots



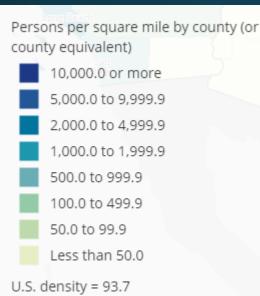
Sources: City of Killeen, Planning Dept & Bell **County Engineers Office** 

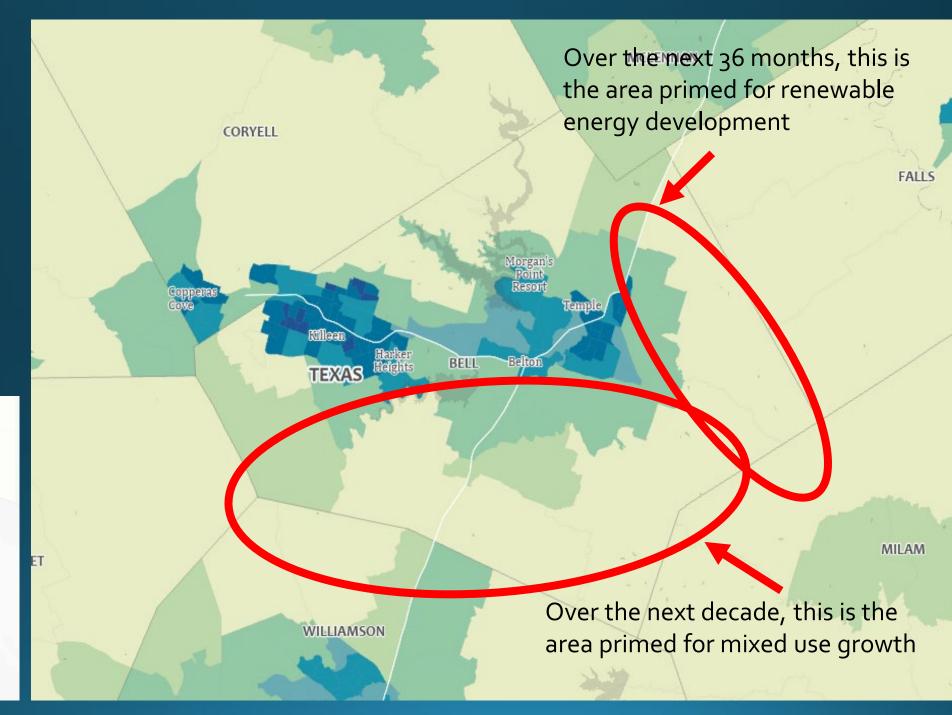
X lots

Bell



Where is County growth going to occur?





## Rapid Population Growth



#### **BELL COUNTY GROWTH**

- Bell County grew 19.5% over the last decade including:
  - Biggest population growth in Nolanville at 30%
  - 19.3% growth for Harker Heights
  - 0 16.4% growth for Killeen
- Copperas Cove is expected to grow by more than 7,000 people (18%) between 2020-2030.

#### **STUDENT GROWTH**

The Killeen Independent School District is expected to grow by more than 4.600 students between 2018-2028.

#### **RESIDENTIAL DEVELOPMENT**

Approved/under construction residential and apartment

- development in the region:
- Round Rock 7,500+
- Georgetown 6,500+

# Brazos G Water Planning Group

- State water plan (which guides state funding assistance for water infrastructure projects) is updated every 5 years
- In the middle of the current 5 year update
- A new Legislative requirement in the plan is to identify feasible and infeasible projects

 A project is deemed 'infeasible' if the proposed sponsor of the water management strategy or project has not taken an *affirmative* vote or other action to make expenditures necessary to construct or file applications for permits (TWC, Section 16.053(h)(1)

Terrific line up that we have for you today on topics and speakers

- You will hear more about the State Water Planning efforts and identifying our water needs for today and beyond
- To get both a surface water and groundwater perspective, you will hear from the Brazos River Authority and from Clearwater Underground Water Conservation District
- We will hear about how the Legislature solved all our water issues in the 88<sup>th</sup> Session
- A panel discussion on aquifer storage and recovery ... a key strategy for our region going forward ...and one that is actively being pursued
- We close out the day with a presentation that I am really looking forward to... Mr. Allan Standen is here today to present on 'Designing your Home with Rainwater Catchment...
- And , of course, our keynote for the day...Dr. Hall Needham talking to us about extreme weather ... I thought I used to know what extreme weather was ... I'm not so sure I know anymore ... I'm sure Dr. Needham will be able to educate me